
OGDEN HS

HOW TO READ THIS REPORT



RESPONSE RATE

My School's Response Rate

43%

- Results not reported for schools with a response rate less than 25%.
- · Response rate estimated by dividing the school's April 2019 enrollment by total number of children parents report having at the school.

SCHOOL RECOMMENDATION

How likely are parents to recommend this school, on a scale of 1 to 10?

My School's Average Score

MOSTLY

8.4

NO RESPONSE

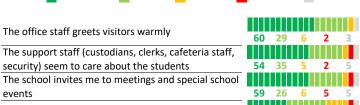
SCHOOL COMMUNITY

COMPLETELY

NEUTRAL

How much do you agree with the following statements about your child's school?

A LITTLE



I know what the important issues are in the school

I have opportunities to participate in making decisions that affect the whole school community

37 27 19 **12**

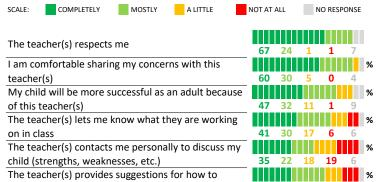
NOT AT ALL

PARENT-TEACHER PARTNERSHIP

My School's Score	44	NEUTRAL
-------------------	----	---------

How much do you agree with the following statements about your child's

teacher	2	
LEULITEI	:	



School ID - 610529 Network - Network 15

MEASURE SCORES

 Scores are calculated by aggregating the response items in that measure, giving more weight to those reponse items that are harder to agree with.

• Because schools are compared to other schools in the district, performance may be labeled "weak" despite having a majority of positive responses to individual items.

SCORE SCALE

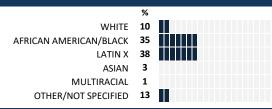
80-100 VERY STRONG

STRONG NEUTRAL

20-39 WEAK

0-19 VERY WEAK

SURVEYED PARENT RACE



SCHOOL SAFETY

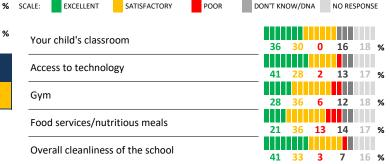
How much do you agree with the following statements about your child's school?

SCALE: COMPLETELY MOSTLY A LITTLE	NOT AT ALL	NO RES	PONSE
My child is safe going to and from school	42 36	5 1	15 %
My child is safe at school	44 35	3 2	17 %
My child feels like they are part of a community at			
this school	38 32	9 4	17 %
My child's social and emotional needs are met at			
this school	36 36	9 3	16 %
Bullying is NOT a problem at this school			
bullying is two i a problem at this school	27 29	16 12	16 %

QUALITY OF FACILITIES

My School's Score

How would you rate the quality of the following facilities at your school?



ADDITIONAL ITEMS

How much do you garee with the following statements?

now much do you agree with the johowing statements:					
SCALE: COMPLETELY MOSTLY A LITTLE	NOT AT ALL NO RESPONSE				
The school's policies and programs reflect the diversity of the families in the community Students and parents are treated fairly regardless of social or cultural background There are many different ways I can be involved	36 38 10 1 16 % 45 34 4 1 17 %				
with the school	39 32 10 1 19 %				



support my child in school